
ARTS INSTRUCTIONS

Hello children,

We are going to work Arts activities too, so you have to finish the Landscape and send me a picture of it finished. If you have finished, you must send me a picture of it too.

Here you are the pictures:



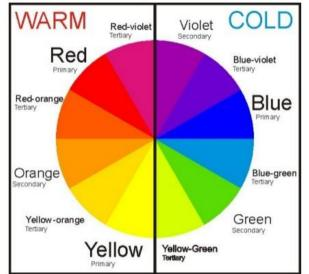


Remember that you have to trace the lines with markers and colour with crayons.

NEW ACTIVITY

If you have finished the Landscapes, you must continue with the following activity:

As you know we can distinguish warm and cold colours if you look at the picture:




Every color has a certain tendency towards what's called warm and cold.

We can see that in **Autumn** and in **Summer** the most common colours are the <u>Warm</u> ones: red, orange, yellow... however in **Winter** and in **Spring** we can distinguish the <u>Cold</u> ones: blue, purple, green...

Now you have to colour the Seasons of the year sheet using the correct colours, but you have to do it using different techniques:

If you are going to use <u>Warm colours</u> you have to use <u>pointillism</u>. (look at the example)

If you are going to use <u>Cold colours</u> you have to use <u>draw lines</u>. (look at the example)



You have the whole week to finish this activity, so you have to send me a picture of it the 20^{th} March